


OUTLINE

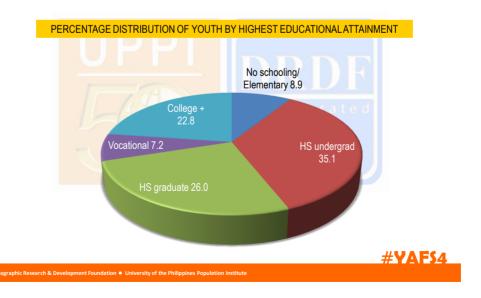
Part 2

- Background characteristics of the youth
 - Media exposure
 - Health and Lifestyle
- Nonsexual risk behaviors
- Sources of information about sex and reproduction
- Summary

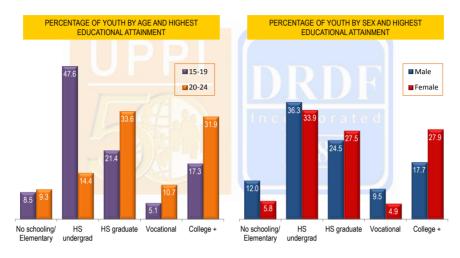
#YAFS4



Close to 1 in every 4 Region I youth have at a College education



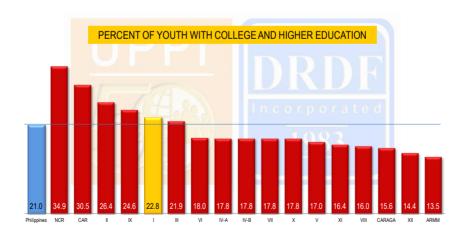




Demographic Research & Development Foundation ● University of the Philippines Population Institut

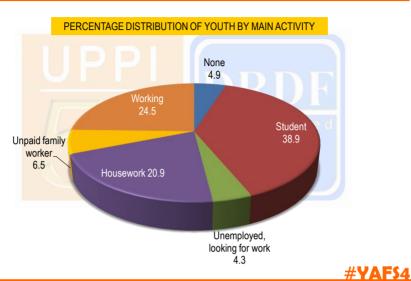
#YAF\$4

Proportion of Region I youth with college and higher education is the 5th highest in the country



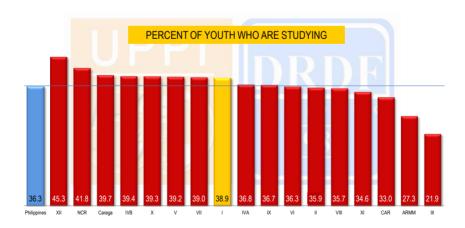
Demographic Research & Development Foundation • University of the Philippines Population Institute

About 2 in every 5 of Region I youth are students



Demographic Research & Development Foundation ● University of the Philippines Population Institut

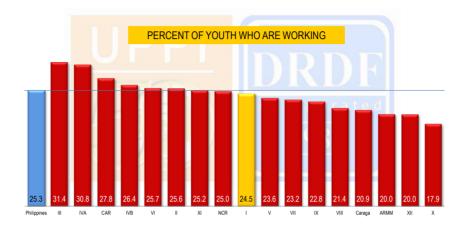
Proportion who are studying is higher than the national level



Demographic Research & Development Foundation • University of the Philippines Population Institute

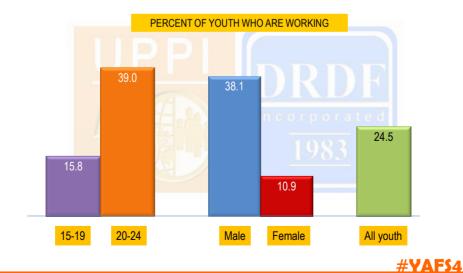
#YAF\$4



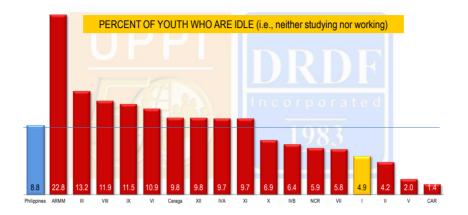


Demographic Research & Development Foundation ● University of the Philippines Population Institute

Proportion working is higher among age 20-24 and among males



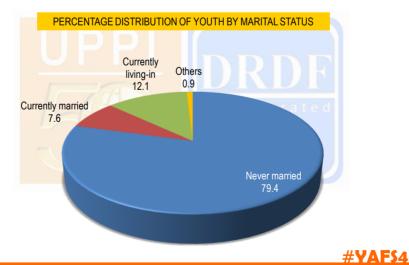
Region I has the 4th lowest proportion of idle youth



Demographic Research & Development Foundation • University of the Philippines Population Institute

#YAFS4

A great majority of Region I youth are never married or single



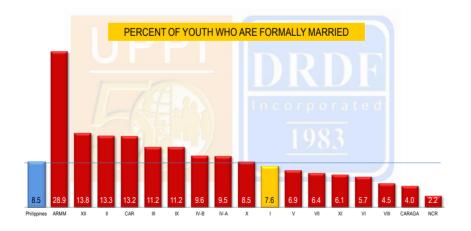




Demographic Research & Development Foundation • University of the Philippines Population Institute

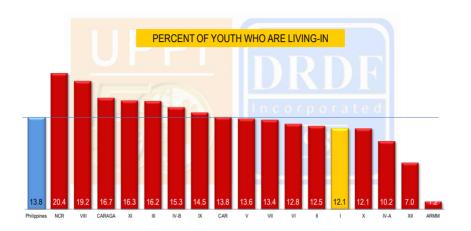
#YAF\$4

Proportion of formally married youth in Region I is below the national average



Demographic Research & Development Foundation • University of the Philippines Population Institute

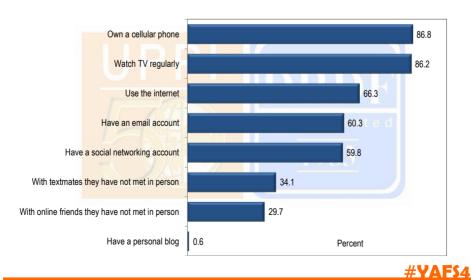




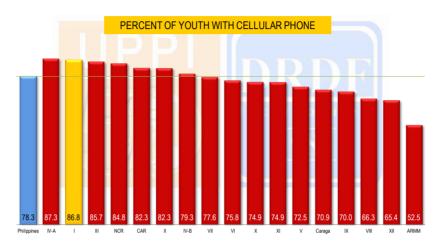
Demographic Research & Development Foundation • University of the Philippines Population Institute

#YAF\$4

Region I youth are digitally wired



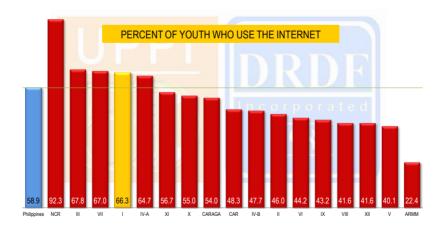
Proportion of youth in Region I who owns a cellular phone is 2nd highest



Demographic Research & Development Foundation ● University of the Philippines Population Institut

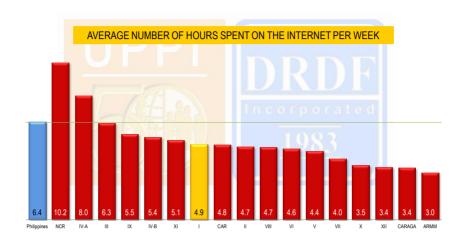
#YAF\$4

Proportion of Region I youth who use the internet is 4th highest



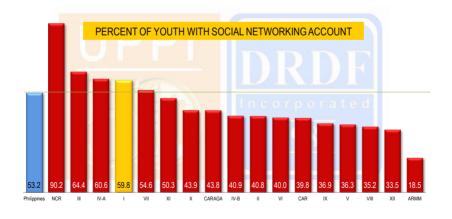
Demographic Research & Development Foundation • University of the Philippines Population Institute





Demographic Research & Development Foundation • University of the Philippines Population Institute

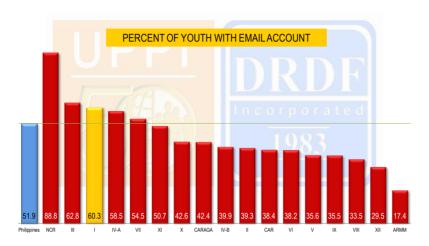
3 in 5 Region I youth have a social networking account



Demographic Research & Development Foundation • University of the Philippines Population Institute

#YAF\$4

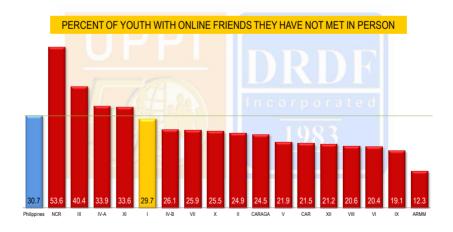




Demographic Passarch & Development Foundation . University of the Philippines Population Institut

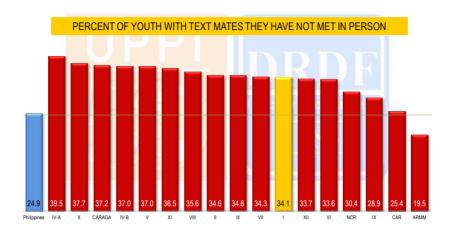
#YAF\$4

Proportion of Region I youth with online friends they have not met in person is 5th highest in the country



Demographic Research & Development Foundation • University of the Philippines Population Institute

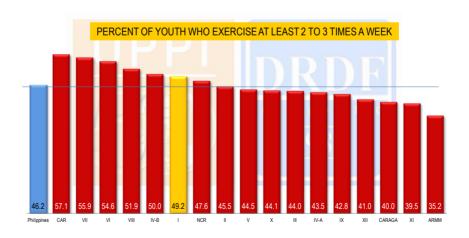
1 in 3 Region I youth has textmates he/she has not met in person



Demographic Research & Development Foundation • University of the Philippines Population Institute

#YAF\$4

Nearly half of Region I youth exercise at least 2 to 3 times a week



Demographic Research & Development Foundation • University of the Philippines Population Institute

Region I has the 3rd biggest proportion of youth who consume instant noodles at least once a week



Demographic Research & Development Foundation ● University of the Philippines Population Institut

#YAFS4

Proportion of youth who eat fried street food at least once a week is highest in Region I



Demographic Research & Development Foundation • University of the Philippines Population Institute

Proportion of youth who eat grilled street food at least once a week is highest in Region I



Demographic Research & Development Foundation • University of the Philippines Population Institute

#YAF\$4

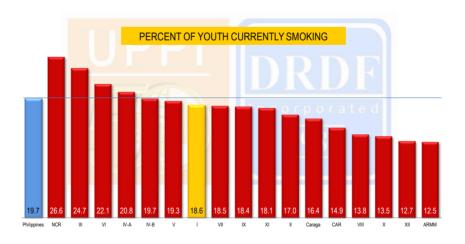
Proportion of Region I youth who drink carbonated drinks at least once a week is the highest in the country



Demographic Research & Development Foundation • University of the Philippines Population Institute

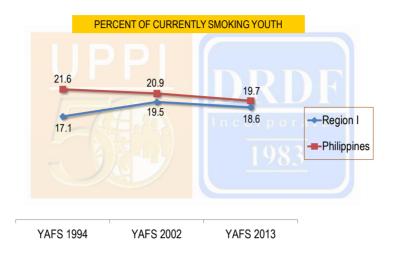


About 2 in every 5 Region I youth are currently smoking



Demographic Research & Development Foundation • University of the Philippines Population Institute

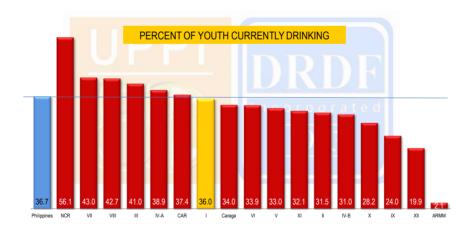
There is a slight decline in the proportion of currently smoking youth



Demographic Research & Development Foundation • University of the Philippines Population Institute

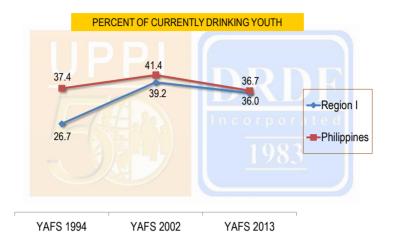
#YAFS4

Proportion of Region I youth who are currently drinking is is about the same as the national level



Demographic Research & Development Foundation • University of the Philippines Population Institute

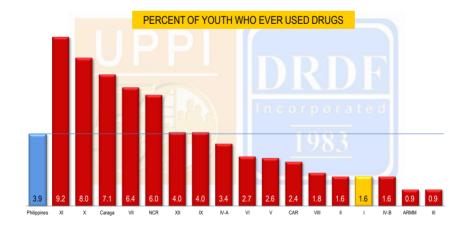
There is a decline in the proportion of currently drinking youth



Demographic Research & Development Foundation • University of the Philippines Population Institute

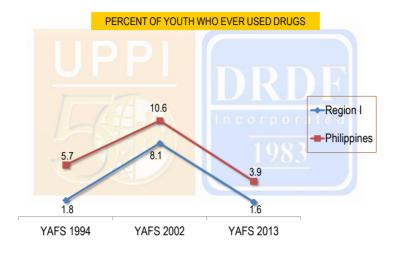
#YAFS4

Proportion of Region I youth who have used drugs is the 2nd lowest in the country



Demographic Research & Development Foundation • University of the Philippines Population Institute

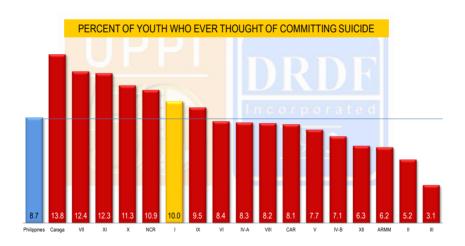
There is a steep decline in the proportion of youth who ever used drugs



Demographic Research & Development Foundation • University of the Philippines Population Institute

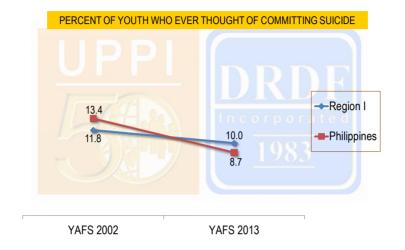
#YAFS4

1 in 10 Region I youth have ever thought of committing suicide



Demographic Research & Development Foundation • University of the Philippines Population Institute

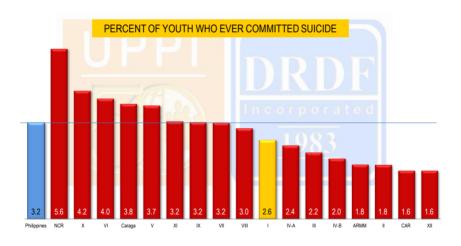
Slight decline in the proportion of youth who ever thought of committing suicide



Demographic Research & Development Foundation ● University of the Philippines Population Institut

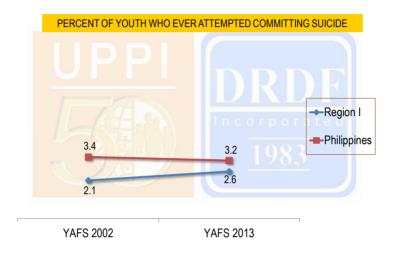
#YAF\$4

Nearly 3 in 100 Region I youth have attempted to commit suicide



Demographic Research & Development Foundation • University of the Philippines Population Institute

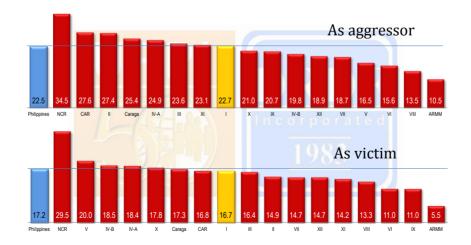
Slight increase in the proportion of Region I youth who ever attempted suicide



Demographic Research & Development Foundation ● University of the Philippines Population Institut



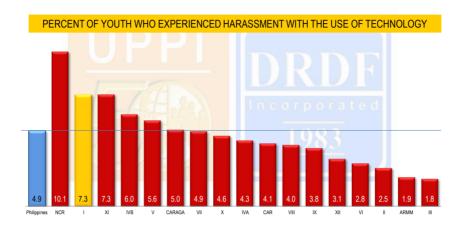
Proportion of Region I youth who have been aggressors of violence is the same as the national level; the proportion who have been victims is considerably less




Demographic Research & Development Foundation • University of the Philippines Population Institute

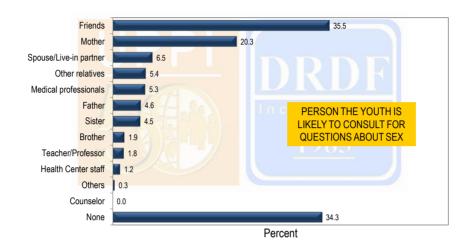
#YAFS4

Proportion of youth who have experienced harassment using technology is the 2nd highest in the country



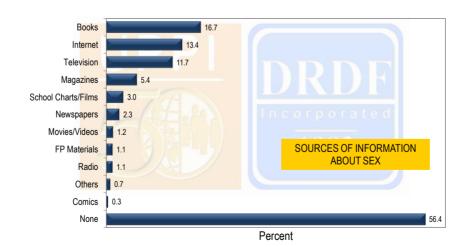


Friends and mothers are the persons most Region I youth will consult if they have questions about sex; 1 in 3 will consult no one



Demographic Research & Development Foundation • University of the Philippines Population Institute

Majority of the youth reported to have no source of

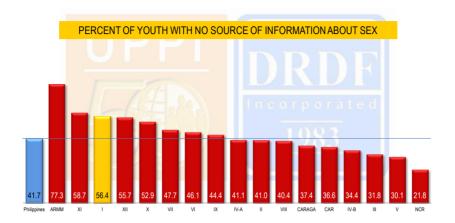


information about sex

Demographic Research & Development Foundation • University of the Philippines Population Institute

#YAF\$4

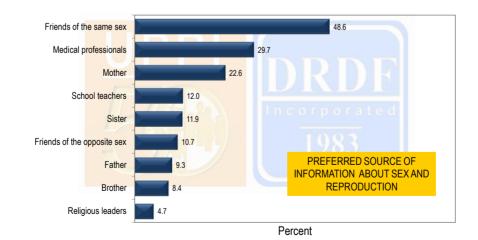
The proportion of Region I youth who have no source of information about sex is the 3rd highest in the country



Demographic Research & Development Foundation • University of the Philippines Population Institute

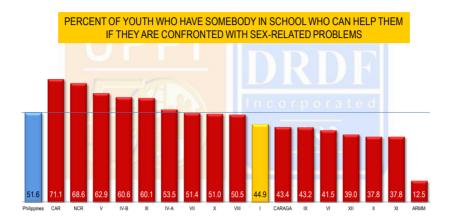
#YAF\$4

Friends of the same sex, medical professionals and mothers are the reported sources of information about sex and reproduction by most Region I youth



Demographic Research & Development Foundation • University of the Philippines Population Institute

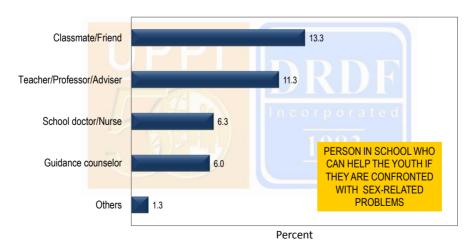
Proportion of Region I youth who can find help in school regarding sex-related problems is below the national level



Demographic Research & Development Foundation • University of the Philippines Population Institute

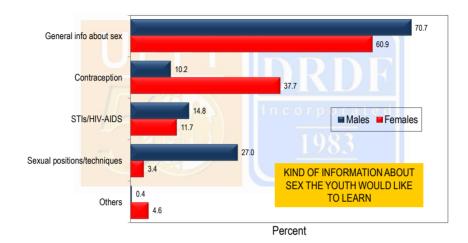
#YAFS4

Most Region I youth identified their classmates/friends as the ones at school who can help them if they have any sex-related problem



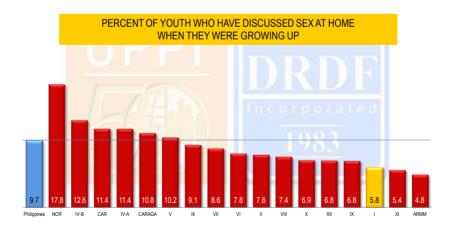
Demographic Research & Development Foundation • University of the Philippines Population Institute

Region I youth would like to learn general information about sex the most



#YAF\$4

Proportion of youth who have discussed sex at home while growing up is the 3rd lowest in the country



Demographic Research & Development Foundation • University of the Philippines Population Institute

Most discussions of sex at home are between fathers and sons, mothers and daughters



Demographic Research & Development Foundation • University of the Philippines Population Institute



SUMMARY

Profile of Region I youth

- One of the best regional education profiles registering the 5th highest % of youth who have at least some college education;
- % working is below the national average
- % of working students is 4th highest in the country
- % who are idle is the 4th lowest in the country
- % of currently living-in youth is much bigger than the % of formally married youth

#YAF\$4

SUMMARY

Media exposure of Region I youth

- 2nd highest ownership of cellular phone (86.8%)
- Internet use is working its way among Region I youth:
 - Internet use (66.3%)
 - Duration of internet use (4.9hours/week vs. 6.4 at the national level)
 - With a social media account (59.8%)
 - With an email account (60.3%)
 - With online friends who they have not met personally (29.7%)

Health and lifestyle of Region I youth

- Nearly half of Region I youth exercise at least twice a week
- Very high consumers of unhealthy foods and drinks

#YAFS4

Demographic Research & Development Foundation

University of the Philippines Population Institute

SUMMARY

Non-sexual risk behaviors of Region I youth

- Decreasing % of currently smoking, currently drinking, and drug-using youth in the past decade, resembling the national trend
- % who are smoking, drinking, and have ever used drugs are all below the national level;
 - Currently smoking (18.6%)
 - Currently drinking (36%)
 - Ever used drugs (1.6%)
- Proportion of youth who ever thought of committing suicide: 10% (vs. 8.7 at the national level)
- 2.6% of youth ever attempted suicide (vs 3.2 at the national level)
- 7.3% of youth experienced harassment using technology, the 2nd highest in the country

#YAFS4

SUMMARY

Sources of information about sex and reproduction

- Friends and Mothers are the persons they will turn to if they have questions about sex
- Most young people rely on books and internet for information about sex
- The 56.4% of Region I youth who rely on themselves for information about sex, the 3rd highest in the country, is a cause for concern
- A great majority of Region I youth would like to learn about sex and reproduction from friends of the same professionals
- Very little discussion of sex at home
 - Most discussions of sex at home transpire between fathers and sons, and mothers and daughters

#YAFS4



